

CHARITABLE GAMING

2021 Annual Report



Good Life. Great Service.

DEPARTMENT OF REVENUE

Produced by the Nebraska Department of Revenue, Charitable Gaming Division.

Charitable Gaming proceeds benefit nonprofit organizations

In compliance with <u>Neb. Rev. Stat. § 9-1,101</u>, this report summarizes tax revenues received from charitable gaming activities in Nebraska, as well as the expenses incurred in the administration and enforcement of the various charitable gaming acts.

Total dollars wagered on charitable gaming activities for FY2020-21 were \$353 million, a 31.6% increase from FY2019-20, when approximately \$268 million was wagered.

Tax receipts from all charitable gaming activities for FY2020-21 were \$7.1 million, a 31.1% increase from FY2019-20.

TABLE OF CONTENTS

Fiscal Year Summary	
Revenue, Budget, and Expenditures	
Charitable Gaming Activities	<u>2</u>
Wagering	
Summary of Gaming Dollars Wagered, Taxes, and Fees	3
Gross Wagering by County	
Gross vagering by County	<u> </u>
Licensing	
Licensee Comparison of Current Year to Prior Year	
Keno Licensees by County	<u>7</u>
The Games	
Bingo Gross Wagered, Expenses, Taxes, and Profit	8
Pickle Cards Gross Wagered, Expenses, Taxes, and Profit	
Keno Gross Wagered, Expenses, Taxes, and Profit	
Keno Gross Wagered by Licensee	
Lottery/Raffle Gross Wagered, Expenses, Taxes, and Profit	
Lotter y/Harrie Gross viagerea, Expenses, Taxes, and Front	<u>. 1 Z</u>

FISCAL YEAR SUMMARY

July 1, 2020 to June 30, 2021

Revenue, Budget, and Expenditures

The regulation and enforcement activities of the Charitable Gaming Division are self-supported by 40% of the taxes collected from bingo, pickle card, keno, and lottery/raffle activities, and a portion of the biennial license fees.

Revenue for the Charitable Gaming Operations Cash Fund and the General Fund from July 1, 2020, through June 30, 2021, was as follows:

Revenue

Receipt Type	General Fund	Cash Fund	Total
Tax Revenue (TC 35-00) Fee Revenue (TC 35-01 and 35-02) ¹	\$ 3,703,170 84,540	\$ 2,473,203 58,215	\$ 6,176,373 142,755
Other Revenue (Primarily Interest)		52,502	52,502
Total Revenue	\$ 3,787,710	\$ 2,583,920	\$ 6,371,630

Budget and Expenditures - Finance

Expenditure Type	Budgeted Amount ²	Actual Expenditure ³
Personal Services (Personnel) Salaries Benefits	\$ 1,089,856 <u>403,488</u>	\$ 849,288 316,105
Total Personal Services Operating Expenses Travel Expenses Capital Outlay	\$ 1,493,344 239,581 50,277 22,519	\$ 1,165,393 277,339 46,431 54,154
Total Charitable Gaming Expenses	\$ 1,805,721	\$ 1,543,317

¹ Actual general and cash fund fees collected.

² Budgeted amounts for FY2020-2021.

³ Actual expenses recorded on a cash basis of accounting.

FISCAL YEAR SUMMARY

July 1, 2020 to June 30, 2021

Charitable Gaming Activities

Licensing

The number of licenses issued by type can be found on page 6 and includes a comparison to the prior reporting period.

Licensing actions for the reporting period were as follows:

Licentering detailed for the reporting period word de renewe.	
License application denials resolved by failure to contest within 30 days	
License revoked per Tax Commissioner's Order)
Administrative Fines assessed2)
Temporary Pickle Card Operator licenses granted4	1
Cash Devices	
Distributors operating58	3
Cash devices	7
Decals issued	7
Operator locations	3
Financial Compliance and Review	
Bingo, pickle card, and lottery/raffle annual reports800)
Organizations not filing timely annual reports153	3
Keno (county/city lottery) annual reports186	3
Field audits of bingo, pickle card, keno14	1
Annual report shortages or audited losses79)
Charitable Gaming Inspections	
Mechanical Amusement Device (MAD) inspections)
Annual report reviews and filing follow-ups179)
Pickle card operator inspections385	
Keno compliance inspections494	ļ
Administrative contacts and inquiries484	ļ
Organization pickle card inspections20)
Organization bingo game inspections7	7
Educational presentations to gaming licensees or potential licensees18	}
Organization lottery and raffle inspections2)
Charitable Gaming Investigations	
Investigations resulting from alleged violations or complaints246	;
Manufacturer, distributor, and lottery operator background investigations6	;

WAGERING

Summary of Gaming Dollars Wagered, Taxes, and Fees

Gaming Dollars Wagered

	FYE 6/2021	FYE 6/2020	Increase/ (Decrease)	Percentage Change
County/City Lottery (Keno)	\$327,464,783	\$246,248,520	\$81,216,263	32.98%
Pickle Cards	14,643,311	12,736,255	1,907,056	14.97%
Bingo	2,632,528	3,407,722	(775,194)	(22.75%)
Lottery/Raffle	7,986,211	5,590,727	2,395,484	42.85%
Total Dollars Wagered	\$352,726,833	\$267,983,224	\$84,743,609	31.62%

Gaming Tax Revenue

	FYE 6/2021	FYE 6/2020	Increase/ (Decrease)	Percentage Change
County/City Lottery (Keno) 1	\$6,548,615	\$4,924,943	\$1,623,672	32.97%
Pickle Cards ²	345,615	303,311	42,304	13.95%
Bingo ³	78,975	102,231	(23,256)	(22.75%)
Lottery/Raffle 1	159,724	111,815	47,909	42.85%
Total Tax Revenue	\$7,132,929 ⁴	\$5,442,300	\$1,690,629	31.06%

Gaming License Fees

	FYE 6/2021	FYE 6/2020	Increase/ (Decrease)	Percentage Change
Cash Fund	\$ 59,843	\$ 71,695	(\$ 11,852)	(16.53%)
General Fund	88,505	356,870	(268,365)	(75.20%)
Total License Fees	\$ 148,348	\$ 428,565	(\$280,217) ⁵	(65.38%) ⁵

Total Taxes and License Fees	\$7,281,277	\$5,870,865	\$1,410,412	24.02%
------------------------------	-------------	-------------	-------------	--------

¹ 2% of gross proceeds

² 10% of definite profit

³ 3% of gross receipts

⁴ Based upon taxes reported on tax returns filed for FY2020-2021 reporting periods. The actual tax revenue on a cash basis for FY2020-2021 was \$6,176,373 (difference is due to a 30-day filing offset).

 $^{^{\}rm 5}$ Decrease is attributable to biennial licensing cycle.

WAGERING

Gross Wagering by County

County	B FYE 6/2021	Singo FYE 6/2020	Pickl FYE 6/2021	e Cards FYE 6/2020	Lotte FYE 6/2021	ry/Raffle FYE 6/2020	FYE 6/2021	Ceno FYE 6/2020	To FYE 6/2021	otal FYE 6/2020
Adams	\$43,178	\$107,201	\$300,209	\$224,334	\$136,837	\$72,270	\$2,702,267	\$2,517,323	\$3,182,491	\$2,921,128
Antelope					122,952	94,216	1,464,444	762,562	1,587,396	856,778
Arthur					No Activ	ity				
Banner					No Activ	ity				
Blaine					No Activ	ity				
Boone			15,180	30,518	187,572	139,309	541,184	447,393	743,936	617,220
Box Butte	50,586	17,206	89,992	7,920	100,110	54,605	164,110	127,632	404,798	207,363
Boyd					No Activ	rity				
Brown	4,209	3,054	16,495	10,178	13,469	11,990	340,354	256,866	374,527	282,088
Buffalo	8,474	86,835	1,003,014	750,912	149,290	23,865	8,923,618	6,295,454	10,084,396	7,157,066
Burt			37,434	13,680	6,905		483,918	348,357	528,257	362,037
Butler			19,350	16,200	141,020	87,034	162,573	195,346	322,943	298,580
Cass		14,748	425,256	251,062	44,585	1,675	4,009,879	2,647,866	4,479,720	2,915,351
Cedar		808			407,947	327,225	92,059	69,759	500,006	397,792
Chase				998	20,000	5,150	241,791	149,138	261,791	155,286
Cherry		3,740	207,821	242,169			22,824	80,327	230,645	326,236
Cheyenne			163,245	91,227	39,144	34,403	974,703	981,952	1,177,092	1,107,582
Clay			32,155	21,428	2,700	26,400	685,702	630,758	720,557	678,586
Colfax	888	33,893	20,970	33,784	155,711	77,857	731,847	510,567	909,416	656,101
Cuming			139,410	134,365	93,195	132,045	245,332	182,876	477,937	449,286
Custer	200	4,209	24,270	9,608	62,970	00 550	501,948	366,735	589,388	380,552
Dakota	1.010	1.000	186,893	168,950	62,145	20,550	1,626,031	1,043,448	1,875,069	1,232,948
Dawes	1,312	1,690	0.000	17.000	20.700	10 500	502,116	225,476	503,428	227,166
Dawson		20,095	9,000	17,862	26,790	10,560	1,574,134 459,258	1,116,483 240,854	1,609,924 459,258	1,165,000 240,854
Deuel Dixon			142,972	80,790	32,300	14,700	409,200	240,034	175,272	
Dodge	19,807	7,367	562,486	560,502	107,060	44,375	7,287,134	5,255,551	7,976,487	95,490 5,867,795
Douglas	963,503	1,274,580	3,270,356	2,915,192	2,239,867	1,402,089	133,368,277	95,307,295	139,842,003	100,899,156
Dundy	303,303	1,274,300	3,270,330	2,313,132	No Activ		133,300,277	33,307,233	155,042,005	100,033,130
Fillmore		5,358	126,695	184,378	15,800	,	545,920	557,758	688,415	747,494
Franklin		3,330	120,033	104,370	13,000		84,766	64,745	84,766	64,745
Frontier			5,700	18,120			01,700	01,710	5,700	18,120
Furnas			17,955	9,045	19,502		44,786	37,815	82,243	46,860
Gage		15,938	137,941	162,159	10,002	14,776	1,785,088	1,075,136	1,923,029	1,268,009
Garden		.,	20,999	18,218	17,700	1,180	1,828	7,675	40,527	27,073
Garfield			51,840	43,200	57,410	,	, , ,	,-	109,250	43,200
Gosper				-,	25,310	12,610	143,157	52,950	168,467	65,560
Grant					No Activ					
Greeley					17,620	22,101	1,284,800	633,432	1,302,420	655,533
Hall	148,428	297,554	929,856	852,508	316,333	120,146	7,427,738	5,765,847	8,822,355	7,036,055
Hamilton			238,015	146,005			6,547		244,562	146,005
Harlan	136	2,596		23,895			151,133	133,679	151,269	160,170
Hayes						15,100	14,313		14,313	15,100
Hitchcock			23,775	33,720		5,280	41,952	18,851	65,727	57,851
Holt			55,361	58,581	303,090	47,890	851,602	564,153	1,210,053	670,624
Hooker					15,000	15,000			15,000	15,000
Howard			31,997	36,956	211,975	184,550	1,036,528	658,036	1,280,500	879,542

WAGERING

Gross Wagering by County (continued) Pickle Cards Lottery/Raffle Kenn

County	Bin FYE 6/2021	go FYE 6/2020	Pickl FYE 6/2021	e Cards FYE 6/2020	Lotter FYE 6/2021	y/Raffle FYE 6/2020	FYE 6/2021	Keno FYE 6/2020	FYE 6/2021	otal FYE 6/2020
Jefferson		\$ 7,592	\$ 130,183	\$ 94,342		\$ 12,114	\$ 338,592	\$ 351,175	\$ 468,775	\$ 465,223
Johnson		2,954				·	539,626	406,846	539,626	409,800
Kearney			106,578	66,228	31,222	21,130			137,800	87,358
Keith	26,068	25,389	99,313	107,874	27,990		1,246,382	837,250	1,399,753	970,513
Keya Paha					No Activ	ity				
Kimball			5,963	998	44,750	39,450	365,630	323,457	416,343	363,905
Knox	647	1,514			43,730	60,438	275,003	170,560	319,380	232,512
Lancaster	958,274	791,318	2,649,538	2,419,753	582,877	580,068	56,399,199	46,425,754	60,589,888	50,216,893
Lincoln		42,479	488,730	506,676	70,182	48,472	5,721,266	4,644,608	6,280,178	5,242,235
Logan					No Activ	ity				
Loup			6,315	2,985					6,315	2,985
Madison	7,209	112,557	277,176	250,711	239,128	171,691	6,267,491	5,593,595	6,791,004	6,128,554
McPherson					No Activi	ity				
Merrick			74,547	61,243	6,220	17,640	592,954	306,605	673,721	385,488
Morrill						49,100	626,526	399,949	626,526	449,049
Nance	2,659	2,054	6,135	27,233	17,700	38,800	1,028,101	326,942	1,054,595	395,029
Nemaha		1,025	2,232	2,160			114,466	46,897	116,698	50,082
Nuckolls			5,310	6,578	51,500	38,752	566,959	323,165	623,769	368,495
Otoe			108,343	77,028		40,960	1,446,239	1,036,708	1,554,582	1,154,696
Pawnee	365	365	13,384						13,749	365
Perkins							456,416	326,036	456,416	326,036
Phelps			58,853	40,692			277,946	235,452	336,799	276,144
Pierce		3,657	26,964	22,461			421,171	160,904	448,135	187,022
Platte	192,787	182,856	388,104	328,993	582,747	598,167	6,509,937	4,608,998	7,673,575	5,719,014
Polk			59,682	61,674			18,632	16,353	78,314	78,027
Red Willow	31,779	36,829	151,920	153,896	66,605		1,196,546	1,134,863	1,446,850	1,325,588
Richardson			48,442	35,451	91,125	18,875	307,492	235,906	447,059	290,232
Rock	2,312								2,312	0
Saline	6,594	6,666	111,880	124,117	43,925	41,084	2,138,165	1,007,899	2,300,564	1,179,766
Sarpy		142,257	298,435	267,948	352,023	220,921	47,601,758	39,610,679	48,252,216	40,241,805
Saunders		6,183	243,584	174,768	74,180	83,396	2,037,590	1,433,733	2,355,354	1,698,080
Scotts Bluff	151,146	130,640	431,638	333,412	133,100	150,480	6,913,776	5,123,475	7,629,660	5,738,007
Seward			27,240	72,311	47,510	60,840	30,249	42,881	104,999	176,032
Sheridan			44,081	29,670	14,475	14,250	42,100	10,199	100,656	54,119
Sherman		6,038	32,234	31,459	30,000		41,737	39,478	103,971	76,975
Sioux					3,360	4,120			3,360	4,120
Stanton			11,470	17,471	10,000				21,470	17,471
Thayer					112,000	7,291	7,974	2,368	119,974	9,659
Thomas						70,000			0	70,000
Thurston		_			7,000	5,000			7,000	5,000
Valley	11,967	8,477	24,000	7,950		27,800	803,522	224,201	839,489	268,428
Washington			157,557	77,612	40,453	=0.5	1,753,287	1,027,141	1,951,297	1,104,753
Wayne			76,530	43,272	7,500	56,600	235,566	203,442	319,596	303,314
Webster						11,305	170,360	58,344	170,360	69,649
Wheeler			4=0.00	400.00=	102,600	80,750	107,001	2,819	209,601	83,569
York	40.000	An 407 500	170,308	120,825	A 7 000 511	2,282	305,462	219,743	475,770	342,850
TOTAL	\$2,632,528	\$3,407,722	\$ 14,643,311	\$ 1Z,/3b,Z55	\$ 7,986,211	\$ 5,590,727	\$327,430,782	\$246,248,520	\$352,692,832	\$267,983,224

LICENSING

Licensee Comparison of Current Year to Prior Year

	Biennial License Fee	Number of Licenses FYE 6/2021	Number of Licenses FYE 6/2020	Net Change
Keno Counties, cities, and villages licensed to conduct keno Keno lottery operators Keno sales outlet locations (including satellite locations) Keno lottery workers	\$ 100 \$ 500 -	189 185 839 3,283	172 164 741 2,798	17 21 98 485
Pickle Card Organizations licensed to conduct Class I lottery by pickle cards Organizations licensed to conduct Class II lottery by pickle cards Pickle card operators Pickle card operator authorizations Sales agents	\$ 200 \$ 300 \$ 100 - \$ 100	128 158 433 490 197	135 170 436 529 221	(7) (12) (3) (39) (24)
Bingo Organizations licensed to conduct Class I bingo Organizations licensed to conduct Class II bingo Gaming Managers Lessors of commercial bingo halls Commercial bingo halls	\$ 30 \$ 100 \$ 100 - \$ 200	47 8 11 3 4	53 9 11 3 4	(6) (1) 0 0
Lottery/Raffle Organizations licensed to conduct lotteries and raffles	\$ 30	414	382	32
Manufacturers and Distributors Manufacturers of bingo equipment and pickle cards Distributors of bingo equipment and pickle cards Manufacturer-distributors of keno supplies and equipment	\$3,050 \$3,050 \$1,525	4 2 8	3 2 5	1 0 3
Other Licenses and Permits Special Event bingo permits ² Pickle card dispensing devices registered ³ Lottery and raffle special permits ⁴ Utilization of funds members ⁵	\$ 15 \$ 50 \$ 10 \$ 40	24 473 335 785	83 504 328 791	(59) (31) 7 (6)

¹ Number of physical sales outlet locations was 584. Some locations may hold a license for more than one lottery.

² Fee per event; maximum of two events per calendar year not to exceed 14 days in total.

³ Fee per device; calendar year registration.

⁴ Fee per permit; one per 12-month period ending September 30 for special lottery or special raffle, or both.

⁵ Biennial fee; licensed organizations are required to license at least one utilization of funds member who is responsible for the proper use of bingo receipts, pickle card proceeds, or lottery and raffle proceeds.

LICENSING Keno Licenses by County Lottery Operators 2

	Counties, Cities, & Villages FYE 6/2021 FYE 6/2020		Lottery C FYE 6/2021	perators ² FYE 6/2020	Sales Outlets FYE 6/2021 FYE 6/2020		
ADAMS ANTELOPE BOONE BOX BUTTE	1 3 4 2	1 2 4 1	13	11	4 4 5 3	3 3 5 1	
BROWN BUFFALO BURT BUTLER CASS	2 5 2 3 8	2 4 2 2 8	1	1	2 9 2 3 14	2 6 2 2 12	
CEDAR CHASE CHERRY CHEYENNE CLAY	2 2 1 3	2 2 1 3	1 1	1 1	2 2 6	2 2 6	
CLAT COLFAX CUMING CUSTER DAKOTA DAWES	2 3 2 3 2 2 2	2 2 2 2 2 2 2			3 5 2 3 4 3	4 4 2 2 4 3	
DAWSON DEUEL DIXON DODGE DOUGLAS	1 1 1 4 6	1 1 5 6	19	17	6 2 1 22 381	6 2 21 342	
FILLMORE FRANKLIN FURNAS GAGE GARDEN	4 1 2 5 1	3 1 2 4 1	1	1	3 1 1 7 3	2 1 2 6 3 2	
GOSPER GREELEY HALL HAMILTON HARLAN HAYES	1 4 2 1 1	1 2 2 1	1	1 1	1 3 12 1 1 1	1 9 1	
HITCHCOCK HOLT HOWARD JEFFERSON JOHNSON	1 1 2 1 2	1 1 1 1 2			2 2 2 3 4	1 2 1 2 2	
KEITH KIMBALL KNOX LANCASTER LINCOLN	1 1 3 11 3	1 1 3 10 3	31 2	27 2	7 2 4 113 13	6 2 4 98 9	
MADISON MERRICK MORRILL NANCE NEMAHA	3 1 2 2 3	3 1 2 2 2			12 2 3 5 3	11 2 3 4 2 3 5	
NUCKOLLS OTOE PERKINS PHELPS PIERCE	3 4 3 1 5	2 4 3 1 6	1 1	1	4 6 3 1 10	3 5 3 1 10	
PLATTE POLK RED WILLOW RICHARDSON SALINE	5 2 1 1 2	5 1 1 1 2	74 1	64 1	18 1 5 1 4	18 1 3 1 4	
SARPY SAUNDERS SCOTTS BLUFF SEWARD SHERIDAN	6 9 6 1	6 9 6 1	26 1 7	23 1 7	39 11 19 1	36 11 18 1	
SHERMAN THAYER VALLEY WASHINGTON WAYNE	1 2 2 4 1	1 2 2 3 1	1	1	1 1 3 7 1	1 1 3 5 1	
WEBSTER WHEELER YORK TOTAL	1 1 2 189	1 2 172	1 185	1 164	1 1 1 839 ³	1 1 741	

Only those counties with keno licensees in these years are listed.

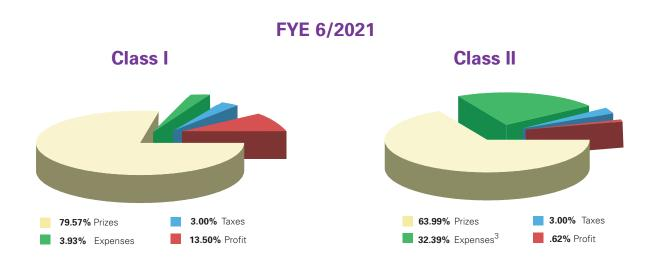
² Lottery operator licenses based on principal office location.
3 Number of physical sales outlet locations was 584. Some locations may hold a license for more than one lottery.

THE GAMES - BINGO

Gross Wagered, Expenses, Taxes, and Profit

Fiscal Years Ending June 2021 and June 2020

	FYE	FYE	FYE	FYE	
	6/2021	6/2021	6/2021	6/2020	Increase/
	Class I ¹	Class II ²	Total	Total	(Decrease)
Gross Wagered	\$792,968	\$1,839,560	\$2,632,528	\$3,407,722	(\$775,194)
Less Expenses					
Prizes	630,998	1,177,084	1,808,082	2,355,652	(547,570)
Expenses	31,121	595,831	626,952	914,310	(287,358)
Taxes	23,789	<u>55,187</u>	<u>78,975</u>	<u>102,232</u>	(<u>23,257)</u>
Profit	\$107,060	\$ 11,458	\$ 118,519	\$ 35,528	\$ 82,991



 $^{^{\}mbox{\tiny 1}}$ Class I Bingo - Gross receipts under \$100,000 annually.

² Class II Bingo - Gross receipts of \$100,000 or more annually.

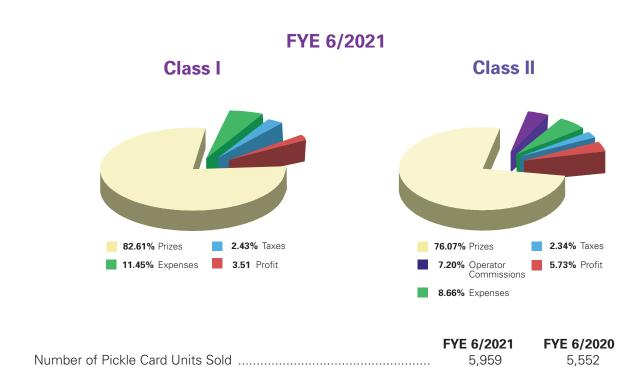
³ Includes both variable and fixed expenses. Class II expenses in excess of 14% are attributable to rental of bingo halls.

THE GAMES - PICKLE CARDS

Gross Wagered, Expenses, Taxes, and Profit

Fiscal Years Ending June 2021 and June 2020

	FYE 6/2021 Class I ¹	FYE 6/2021 Class II ²	FYE 6/2021 Total	FYE 6/2020 Total	Increase/ (Decrease)
Gross Wagered	\$ 2,456,374	\$12,186,937	\$14,643,311	\$12,736,255	\$1,907,056
Less Expenses					
Prizes	2,029,204	9,270,018	11,299,222	9,119,542	2,179,680
Operator Commissions ³		876,979	876,979	636,906	240,073
Expenses	281,237	1,055,374	1,336,611	1,131,286	205,325
Taxes ⁴	<u>59,604</u>	286,011	<u>345,615</u>	303,310	<u>42,305</u>
Profit	\$ 86,329	\$ 698,555	\$ 784,884	\$ 1,545,211	(\$ 760,327)



¹ Class I licensees sell pickle cards at their own premises (such as a club facility) and at their bingo games (if licensed for bingo).

² Class II licensees, in addition to selling at their clubs and bingo games, can also sell pickle cards through licensed pickle card operators.

³ Applies to Class II only. The statutory maximum allowed for a pickle card operator commission is 30% of definite profit, which is approximately 6% of gross proceeds.

⁴ The statutory pickle card tax rate is 10% of definite profit, which is approximately 2.43% of gross proceeds.

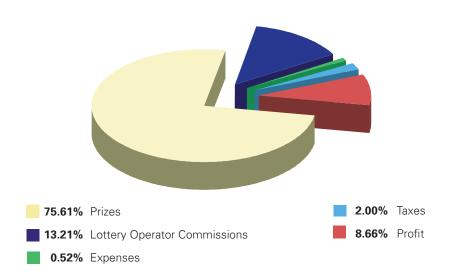
THE GAMES - KENO

Gross Wagered, Expenses, Taxes, and Profit

Fiscal Years Ending June 2021 and June 2020

	FYE 6/2021	FYE 6/2020	Increase/ (Decrease)
Gross Wagered	\$ 327,430,782	\$ 246,248,520	\$81,182,262
Less Expenses			
Prizes	247,583,745	185,857,485	61,726,260
Lottery Operator Commissions	43,269,617	32,482,316	10,787,301
Expenses	1,713,931	1,571,745	142,186
Taxes	<u>6,548,615</u>	4,924,970	1,623,645
Profit	\$ 28,314,874	\$ 21,412,004	\$ 6,902,870

FYE 6/2021



GROSS WAGERED BY LICENSEE

County/City	FYE 6/2021	FYE 6/2020	Keno
Adams	-	8/2020 NL	Co Li
Albion	\$ 256,362 313,775 157,349 804,347 77,208 201,190 190,727 107,001 153,475 302,550 1,238,330 54,605 11,571,799 127,036	\$269,082	Li
Alliance Ashland	157,349	\$269,082 127,632 781,097 46,897	L(
Auburn Avoca	77,208	46,897	Lo
Bancroft	190,727	3,316 129,173 NL	Ľ.
Bancroft Bartlett Battle Creek	107,001 153,475	l 128.681	L) M
Bayard	302,550	1 148 413	Ň
Beatrice Beemer	54,605	609,657 53,703 9,772,776 90,971	M
Bellevue Bennet	11,571,799	9,772,776 90,971	M
Bennington	I NII	0-	Ň
Big Springs Blair	NL 1,609,246 17,889 170,360 93,131 323,976 423,137 225,842	933,475 13,503 58,344 284,673 251,536 343,644	M
Bloomfield Blue Hill	17,889 170,360	13,503 58,344	IV M
Blue Springs	93,131	284,673	Ň
Blue Springs Bridgeport Broken Bow	423,137	343,644	N
Buttalo County	225,842 69,728	l NL	N
Callaway Cambridge	69,728 44,786 661,659 165,444	37,815 324,815 85,097 137,657	Ņ
Cass Co. Çedar Çreek	165,444	85,097	N
Cedar Rapids Ceresco	115,526	137,657 8 374	0
Chadron	143,726	55,983	Ŏ
Chase Co. Cheyenne Co. Cody	838,751	698,542	Ŏ
Codý Columbus	143,726 55,866 838,751 22,824 5,880,832 358,390 2,010,926	8,374 55,983 22,448 698,542 80,327 4,279,544 169,493 887,390	0
Crawford	358,390	169,493	Ŏ
Crete Dannebrog	! \! <u>-</u>		Pa
David City Dawson Co.	NL 1 574 134	24,836 1 116 483	P(
Denton	3,978,918	3,540,275	Pi
Deshler Deuel Co.	459,258	240,854	PI
Dodge Doniphan	160,963 108 447	82,373 108 598	Po R:
Dorchester	1,574,134 3,978,918 974 459,258 160,963 108,447 127,239 45,554	24,836 1,116,483 3,540,275 240,854 82,373 108,598 109,273 6,521	
Dwight Eagle	0	0,521	R
Elm Creek Ericson	01 NL	0 ₁ 2.819	Ri Ri
Eustis Ewing	NE 851,602	2,819 01	Ri
Exeter	83,020	564,153 135,158 351,175 NL	Sa
Fairbury Farwell	83,020 338,592 69,062 71,314	351,175 NL	So
Filley Fort Calhoun	71,314 144,041	1 96.036	Sc
Fremont	6,927,262	93,666 5,067,898 11,236 56,868	Şi
Friend Fullerton	472,600	56,868	Si
Garden Co.	1,828 274,647	7,675 225,893 270,074	Ş
Geneva Genoa	555,501	270,074	Si
Gering Gibbon	1,828 274,647 555,501 1,837,998 482,898	1,498,485 93,175	Si Si
Giltner Gosper Co.	6,547 143 157	l NI	Su
Granț	402,000 6,547 143,157 8,011 34,615 157,325 1,441,085	52,950 5,052	Şi
Greeley Greenwood	157,325	NL 113,043	S) Te
Gretna Hadar	1,441,085	1,025,605 03	Te Te Ti
Hadar Hall Co. Hallam	7,319,291	5,657,249	Ţ
Harlan Co.	151,133	133,679	Tr U
Hartington Harvard	7,348,836 151,133 25,867 334,985 2,702,267	3,637,243 86,830 133,679 14,284 376,888 2,517,323	U.
Hastings Hayes Center		2,517,323 NL	Va
<u>He</u> mingford	6,761	Ī	Ve
Hickman Holdrege	405,238 277,946	290,602 235,452	V\ \\
Howells Humphrey	6,761 405,238 277,946 2,380 51,579	290,002 235,452 3,219 47,931 28,603 8,320 6,164,010	Ve Vi
Johnson Co.		28,603	N/V
Johnstown Kearney	8,21 <u>4</u> ,878	6,164,010	\\\ \\
Keith C'o. Kimball	6,383 8,214,878 1,246,382 365,630	, 837,250 323,457	W
Knox Co.	166,947	323,457 88,828 15,736,318	Ń
LaVista Lawrence	166,947 17,026,571 76,697		Yo Yı
Leigh	NL NL	00,7 101	. <u>T</u>

County/City
Lindsay Lodgepole Long Pine Lorton Lorton Lorton Louisville Lorton Louisville Lorton Loup City Long City L
Long Pine Long Pine Lorton Lorton Louisville Lorton Louisville Lorton Loup City Long C
Marquette NL 01 McCook 1,196,5466 1,134,863 McGrew 287,731 274,553 Memphis 94,436 63,375 Milligan 188,253 196,707 Minatare 45,969 32,658 Monroe 577,526 253,184 Morse Bluff 115,366 59,216 Murdock 4,168 27,751 Naponee NL 138 Neligh 220,636 267,307 Nelson 37,740 NL Niobrara 90,167 68,229 Norfolk 6,114,016 5,464,914 North Bend 198,909 105,280 North Loup 171,107 59,867 North Platte 5,445,200 4,414,655 Oak 01 02,415 Oakland 43,081 29,773 Omaha 103,559,079 72,134,499 Orchard 632,415 164,334 Osceola 18,632 16,353 Osmond 92,130 24,763 Otoe Co. 877,463 504,400 Oxford 0 632,415 164,334 Osceola 18,632 16,353 Osmond 92,130 24,763 Otoe Co. 877,463 504,400 Oxford 0 11,160,206 9,028,417 Peru 37,258 NL Petersburg 136,942 207,093 Plattsmouth 2,684,816 2,019,820 Potter 135,952 283,410 Ralston 29,477,974 22,877,694 Raymond 338,841 333,185 Richland 32,535 NL
Marquette NL 01 McCook 1,196,5466 1,134,863 McGrew 287,731 274,553 Memphis 94,436 63,375 Milligan 188,253 196,707 Minatare 45,969 32,658 Monroe 577,526 253,184 Morse Bluff 115,366 59,216 Murdock 4,168 27,751 Naponee NL 138 Neligh 220,636 267,307 Nelson 37,740 NL Niobrara 90,167 68,229 Norfolk 6,114,016 5,464,914 North Bend 198,909 105,280 North Loup 171,107 59,867 North Platte 5,445,200 4,414,655 Oak 01 02,415 Oakland 43,081 29,773 Omaha 103,559,079 72,134,499 Orchard 632,415 164,334 Osceola 18,632 16,353 Osmond 92,130 24,763 Otoe Co. 877,463 504,400 Oxford 0 632,415 164,334 Osceola 18,632 16,353 Osmond 92,130 24,763 Otoe Co. 877,463 504,400 Oxford 0 11,160,206 9,028,417 Peru 37,258 NL Petersburg 136,942 207,093 Plattsmouth 2,684,816 2,019,820 Potter 135,952 283,410 Ralston 29,477,974 22,877,694 Raymond 338,841 333,185 Richland 32,535 NL
Marquette NL 01 McCook 1,196,5466 1,134,863 McGrew 287,731 274,553 Memphis 94,436 63,375 Milligan 188,253 196,707 Minatare 45,969 32,658 Monroe 577,526 253,184 Morse Bluff 115,366 59,216 Murdock 4,168 27,751 Naponee NL 138 Neligh 220,636 267,307 Nelson 37,740 NL Niobrara 90,167 68,229 Norfolk 6,114,016 5,464,914 North Bend 198,909 105,280 North Loup 171,107 59,867 North Platte 5,445,200 4,414,655 Oak 01 02,415 Oakland 43,081 29,773 Omaha 103,559,079 72,134,499 Orchard 632,415 164,334 Osceola 18,632 16,353 Osmond 92,130 24,763 Otoe Co. 877,463 504,400 Oxford 0 632,415 164,334 Osceola 18,632 16,353 Osmond 92,130 24,763 Otoe Co. 877,463 504,400 Oxford 0 11,160,206 9,028,417 Peru 37,258 NL Petersburg 136,942 207,093 Plattsmouth 2,684,816 2,019,820 Potter 135,952 283,410 Ralston 29,477,974 22,877,694 Raymond 338,841 333,185 Richland 32,535 NL
Marquette NL 01 McCook 1,196,5466 1,134,863 McGrew 287,731 274,553 Memphis 94,436 63,375 Milligan 188,253 196,707 Minatare 45,969 32,658 Monroe 577,526 253,184 Morse Bluff 115,366 59,216 Murdock 4,168 27,751 Naponee NL 138 Neligh 220,636 267,307 Nelson 37,740 NL Niobrara 90,167 68,229 Norfolk 6,114,016 5,464,914 North Bend 198,909 105,280 North Loup 171,107 59,867 North Platte 5,445,200 4,414,655 Oak 01 02,415 Oakland 43,081 29,773 Omaha 103,559,079 72,134,499 Orchard 632,415 164,334 Osceola 18,632 16,353 Osmond 92,130 24,763 Otoe Co. 877,463 504,400 Oxford 0 632,415 164,334 Osceola 18,632 16,353 Osmond 92,130 24,763 Otoe Co. 877,463 504,400 Oxford 0 11,160,206 9,028,417 Peru 37,258 NL Petersburg 136,942 207,093 Plattsmouth 2,684,816 2,019,820 Potter 135,952 283,410 Ralston 29,477,974 22,877,694 Raymond 338,841 333,185 Richland 32,535 NL
Nelson Nelson Nelson Nelson Nelson Nelson Norfolk Norfolk Norfolk North Bend North Loup North Loup North Platte Oak Oakland Omaha Orchard Orchard Orchard Orchard Osceola Otoe Co. Oxford Papillion Peru Petersburg Petersburg Petersburg Plainview Plainview Plainview Poter Plainview Poter Plainview Poter Plainview Poter Plainview Poter Plainview Poter Pote
Nelson Nelson Nelson Nelson Nelson Nelson Norfolk Norfolk Norfolk North Bend North Loup North Loup North Platte Oak Oakland Omaha Orchard Orchard Orchard Orchard Osceola Otoe Co. Oxford Papillion Peru Petersburg Petersburg Petersburg Plainview Plainview Plainview Poter Plainview Poter Plainview Poter Plainview Poter Plainview Poter Plainview Poter Pote
Nelson Nelson Nelson Nelson Nelson Nelson Norfolk Norfolk Norfolk North Bend North Loup North Loup North Platte Oak Oakland Omaha Orchard Orchard Orchard Orchard Osceola Otoe Co. Oxford Papillion Peru Petersburg Petersburg Petersburg Plainview Plainview Plainview Poter Plainview Poter Plainview Poter Plainview Poter Plainview Poter Plainview Poter Pote
Nelson Nelson Nelson Nelson Nelson Nelson Norfolk Norfolk Norfolk North Bend North Loup North Loup North Platte Oak Oakland Omaha Orchard Orchard Orchard Orchard Osceola Otoe Co. Oxford Papillion Peru Petersburg Petersburg Petersburg Plainview Plainview Plainview Poter Plainview Poter Plainview Poter Plainview Poter Plainview Poter Plainview Poter Pote
Nelson Nelson Nelson Nelson Nelson Nelson Norfolk Norfolk Norfolk North Bend North Loup North Loup North Platte Oak Oakland Omaha Orchard Orchard Orchard Orchard Osceola Otoe Co. Oxford Papillion Peru Petersburg Petersburg Petersburg Plainview Plainview Plainview Poter Plainview Poter Plainview Poter Plainview Poter Plainview Poter Plainview Poter Pote
Nelson Nelson Nelson Nelson Nelson Nelson Norfolk Norfolk Norfolk North Bend North Loup North Loup North Platte Oak Oakland Omaha Orchard Orchard Orchard Orchard Osceola Otoe Co. Oxford Papillion Peru Petersburg Petersburg Petersburg Plainview Plainview Plainview Poter Plainview Poter Plainview Poter Plainview Poter Plainview Poter Plainview Poter Pote
North Bend North Loup 171,107 59,867 North Platte 5,445,200 4,414,655 01 Oak 01 Oakland 43,081 29,773 Omaha 103,559,079 72,134,499 Orchard 715,655 104,374 Ord 632,415 164,334 Osceola 18,632 16,353 Osmond 92,130 24,763 Otoe Co. 877,463 504,400 Oxford 01 Oxf
North Bend North Loup 171,107 59,867 North Platte 5,445,200 4,414,655 01 Oak 01 Oakland 43,081 29,773 Omaha 103,559,079 72,134,499 Orchard 715,655 104,374 Ord 632,415 164,334 Osceola 18,632 16,353 Osmond 92,130 24,763 Otoe Co. 877,463 504,400 Oxford 01 Oxf
Oak 43,081 29,701 Oakland 43,081 29,772 Omaha 103,559,079 72,134,499 Orchard 632,415 104,374 Ord 632,415 164,334 Osceola 18,632 16,353 Osmond 92,130 24,763 Otoe Co. 877,463 504,400 Oxford 0 9,028,417 Peru 37,258 NL Petersburg 55,048 19,689 Plerce 329,041 136,141 Plainview 261,594 207,093 Plattsmouth 2,684,816 2,019,820 Potter 135,952 283,410 Ralston 29,477,974 22,877,694 Raymond 338,841 333,185 Richland 32,535 NL Boca 1,348,724 468,823
Oak 0 0 0 Oakland 43,081 29,773 Omaha 103,559,079 72,134,499 Orchard 715,655 104,374 Ord 632,415 164,334 Osceola 18,632 16,353 Osmond 92,130 24,763 Otoe Co. 877,463 504,400 Oxford 0 9,028,417 Peru 37,258 NL Petersburg 55,048 19,689 Pierce 329,041 136,141 Plainview 261,594 207,093 Plattsmouth 2,684,816 2,019,820 Potter 135,952 283,410 Ralston 29,477,974 22,877,694 Raymond 338,841 333,185 Richland 32,535 NL Boca 1,348,724 468,823
Oxford 01 01 01 01 01 01 01 01 01 01 01 01 01
Oxford 01 01 01 01 01 01 01 01 01 01 01 01 01
Oxford 01 01 01 01 01 01 01 01 01 01 01 01 01
Oxford 01 034,401 Papillion 11,160,206 9,028,417 Peru 37,258 NL Petersburg 55,048 19,689 Pierce 329,041 136,141 Plainview 261,594 207,093 Plattsmouth 2,684,816 2,019,820 Potter 135,952 283,410 Ralston 29,477,974 22,877,694 Raymond 338,841 333,185 Richland 32,535 NL Boca 1,348,724 468,823
Peru 37,258 NL Petersburg 55,048 19,689 Pierce 329,041 136,141 Plainview 261,594 207,093 Plattsmouth 2,684,816 2,019,820 Potter 135,952 283,410 Ralston 29,477,974 22,877,694 Raymond 338,841 333,185 Richland 32,535 NL Boca 1,346,724 468,823
Ralston 29,477,974 22,877,694 Raymond 338,841 333,185 Richland 32,535 NL Boca 1,348,724 468,823
Ralston 29,477,974 22,877,694 Raymond 338,841 333,185 Richland 32,535 NL Boca 1,348,724 468,823
Ralston 29,477,974 22,877,694 Raymond 338,841 333,185 Richland 32,535 NL Boca 1,348,724 468,823
Roca 1,348,724 468,823
Roca 1,348,724 468,823
Royal 5,200 NL Rulo 307,492 235,906 Rushville 42,100 10,199 Sargent 9,083 23,091 Sarpy Co. 5,400,752 3,418,588 Schuyler 696,932 507,348
Rushville 42,100 10,199 Sargent 9,083 23,091 Sarpy Co. 5,400,752 3,418,588 Schuyler 696,932 507,348
Sarpy Co. 5,400,752 3,418,588 Schuyler 696,932 507,348
000,002
SCOTIA 283,987 13,909 3 104,353
Scotts Bluff Co. 4,393,809 3,104,253 Shelton 01 38,269 Silver Creek 592,954 306,605
Silver Creek 592,954 306,605 South Sioux City 1,626,031 1,043,448
Spalding 966, 198 619,523 Sprague 269,583 233,440
Springfield 1,001,345 628,975 St Edward 56,835 20,965
Sprague 269,583 233,440 Springfield 1,001,345 628,975 St. Edward 56,835 20,965 St. Paul 967,466 658,036 Superior 452,522 272,416 Surprise 117,019 170,510
Surprise 117,019 170,510 276,066 229,952
Superior 452,522 272,416 Surprise 117,019 170,510 Sutherland 276,066 229,953 Sutton 350,717 253,870 Syracuse 140,351 123,334 Tecumseh 539,626 378,243 Tekamah 440,837 318,584 Terrytown 3,575 12,144 Tilden 261,359 183,788 Trenton 41,952 18,851
Syracuse 140,351 123,334 Tecumseh 539,626 378,243
Iecumsen 539,626 378,243 Tekamah 440,837 318,584 Terrytown 3,575 12,144 Tilden 261,359 183,788 Trenton 41,952 18,851 Unadilla 197,425 252,836 Upland 84,766 64,607 Utica 30,249 42,881 Vallay 02 02
Tilden 261,359 183,788 Trenton 41,952 18,851
Trenton 41,952 18,851 Unadilla 197,425 252,836 Upland 84,766 64,607
Utica 30,249 42,881 Valley 0 ² 0 ²
Valley 0² 0² Valparaiso 65,660 40,359 Venango 284,645 185,577
Venango 284,645 185,577 Waco 262,073 177,250
Valparaiso 65,660 40,359 Venango 284,645 185,577 Waco 262,073 177,250 Wahoo 300,990 169,102 Waterloo 331,224 295,102 Wauneta 185,925 126,690 Waverly 3,362,788 4,474,622 Wayne 235,566 203,442 Weston 84,368 38,654
Wauneta 185,925 126,690 Waverly 3,362,788 4,474,622
Wayne 235,566 203,442 Weston 84,368, 38,654
Wolhach 01 05,004
Wymore 125,951 84,770 Wynot 66,192 55,475 York 43,389 42,493
Wymore 125,951 84,770 Wynot 66,192 55,475 York 43,389 42,493 Yutan 572,423 273,556
TOTALS \$327,430,782 \$246,248,520

City/County licensed but did not carry keno at that time.
 Interlocal agreement with Omaha and proceeds are reported by Omaha.
 Interlocal agreement with Norfolk and proceeds are reported by Norfolk.
 NL = not licensed

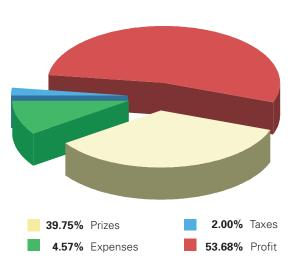
THE GAMES - LOTTERY/RAFFLE

Gross Wagered, Expenses, Taxes, and Profit

Fiscal Years Ending June 2021 and June 2020

			Increase/
	FYE 6/2021	FYE 6/2020	(Decrease)
Lottery Gross Wagered	\$ 4,608,747	\$ 2,900,183	\$1,708,564
Raffle Gross Wagered	3,377,464	<u>2,690,544</u>	<u>686,920</u>
Total Gross Wagered	\$ 7,986,211	\$ 5,590,727	\$2,395,484
Less Expenses			
Prizes	3,174,776	2,282,033	892,743
Expenses	364,326	383,688	(19,362)
Taxes	<u> 159,724</u>	<u>111,814</u>	<u>47,910</u>
Profit	\$ 4,287,385	\$ 2,813,192	\$1,474,193





For further information, please contact the Nebraska Department of Revenue, Charitable Gaming Division, 137 NW 17th Street, PO Box 94855, Lincoln, Nebraska 68509-4855, 402-471-5937 or toll free 877-564-1315 revenue.nebraska.gov/gaming

¹ A lottery awards primarily cash prizes; a raffle must have at least 80% of its total prize value in merchandise.